

REGISTRY OFCenter Code: TXHSTRANSPLANTTransplant Program (Organ): Lung
Release Date: January 7, 2025RECIPIENTSBased on Data Available: October 31, 2024

SRTR Program-Specific Report Feedback?: SRTR@SRTR.org 1.877.970.SRTR (7787) http://www.srtr.org

COVID-19 Guide

Adjustments to Transplant Program and OPO Evaluation Metrics

The Scientific Registry of Transplant Recipients (SRTR), under contract from the Health Resources and Services Administration (HRSA), is charged with evaluating the performance of the nation's transplant system through publication of semi-annual transplant program-specific reports (PSRs) and organ procurement organization (OPO)-specific reports (OSRs). These reports contain performance metrics covering various time periods. For OPOs, these metrics include deceased donor organ yield. For transplant programs, they include pre-transplant mortality rates (formerly called waitlist mortality rates), transplant rates, organ offer acceptance rates, patient mortality after listing, and 1-month, 90-day, 1-year, 1-year conditional on 90-day, and 3-year posttransplant outcomes including graft survival and patient survival.

In response to the current global pandemic, SRTR modified the evaluation metrics for transplant programs and OPOs for the reports released in January 2021, July 2021, January 2022, July 2022, January 2023, July 2023, January 2024 and July 2024. These reports made adjustments to transplant program and OPO performance metrics so that data during the time around the declaration of a national public health emergency on March 13, 2020, were not included in the metrics.

Modifications for the January 2025 reporting cycle were considered at the Analytic Methods Subcommittee of the SRTR Review Committee (SRC) at its meeting on March 24, 2021, and the full SRC meetings April 27, 2021 and on January 11, 2022. Both the Analytic Methods Subcommittee and the full SRC recommended an ongoing carve out of the first quarter of the pandemic (March 13, 2020 through June 12, 2020) from adjusted performance metrics, as detailed below. These recommendations were reviewed by HRSA's Division of Transplantation, which oversees SRTR. HRSA approved these recommendations, which SRTR will implement for the January 2025 reporting cycle. These changes will remain in force beyond the January 2025 reporting cycle, unless otherwise amended:

Posttransplant Outcomes (including 1-month, 90-day, 1-year, 1-year conditional on 90-day, and 3-year graft and patient survival): Evaluation cohorts will exclude transplants performed between March 13, 2020 and June 12, 2020, inclusive of March 13 and June 12. Patients given transplants before March 13, 2020 will have follow-up censored on March 12, 2020. Patients given transplants after June 12, 2020 will resume normal follow-up. Follow-up will not resume for patients given transplants before March 13, 2020 who are alive with function on June 12, 2020; however, this may be reconsidered as SRTR continues to explore moving to a period-prevalent methodology:

1-month, 90-day, 1-year & 1-year conditional on 90-day Patient and Graft Survival Evaluations: Transplants 7/1/2021-12/31/2023, follow-up through 6/30/2024.

3-year Patient and Graft Survival Evaluations: Transplants 1/1/2019-3/12/2020, follow-up through 3/12/2020. Transplants 6/13/2020-6/30/2021; follow-up through 6/30/2024.

Pre-Transplant Mortality Rate (formerly called Waitlist Mortality Rate): These evaluations are based on normal reporting cohorts.

Days after listing (and before transplant) between 7/1/2022 and 6/30/2024.



SRTR Program-Specific Report Feedback?: SRTR@SRTR.org 1.877.970.SRTR (7787) http://www.srtr.org

COVID-19 Guide

Transplant Rate: These evaluations are based on normal reporting cohorts.

Candidates on the waitlist 7/1/2022-6/30/2024.

Overall Rate of Mortality After Listing: These evaluations are based on normal reporting cohorts.

Evaluation period: 7/1/2022-6/30/2024.

Offer Acceptance Rate: These evaluations are based on normal reporting cohorts.

Offers received 7/1/2023-6/30/2024.

These decisions will apply to the evaluations released in the SRTR's semi-annual program-specific reports scheduled for release on January 7, 2025. These changes have been communicated to the leadership of the Organ Procurement and Transplantation Network's (OPTN) Membership and Professional Standards Committee (MSPC). These decisions will then be re-evaluated as more information becomes available in preparation for the release scheduled for July 2025.

As with the July 2024 reports, SRTR will continue to report descriptive data beyond March 12, 2020, e.g., waitlist counts, transplant counts, recipient characteristics, donor counts, donor characteristics, etc., but will alter data for performance evaluation metrics as described above.



REGISTRY OFCenter Code: TXHSTRANSPLANTTransplant Program (Organ): Lung
Release Date: January 7, 2025RECIPIENTSBased on Data Available: October 31, 2024

SRTR Program-Specific Report Feedback?: SRTR@SRTR.org 1.877.970.SRTR (7787) http://www.srtr.org

User Guide

This report contains a wide range of useful information about the lung transplant program at Methodist Specialty and Transplant Hospital. The report has three main sections:

- A. Program Summary
- B. Waiting List Information
- C. Transplant Information

The Program Summary is a one-page summary highlighting characteristics of the program, including the number of candidates on the waiting list, the number of transplants performed at the program, the number of patients being cared for by the program, and patient outcomes, including outcomes while on the waiting list (the transplant rate and the death rate while on the waiting list) and outcomes after transplant (patient and graft survival probabilities). If the program performed transplants in both adults and children, survival probabilities for adults and children (pediatrics) are provided separately. For each of the outcomes measures presented, a comparison is provided showing what would be expected at this program if it were performing as similar programs around the country perform when treating similar patients. More details regarding these outcome measures are provided in Sections B and C of the report.

The Waiting List Information section contains more detailed information on how many candidates are on the waiting list at the program, the types of candidates on the waiting list, how long candidates typically have to wait for a transplant at this program, how frequently candidates successfully receive a transplant, and how often candidates on the waiting list die before receiving a transplant.

Table B1 shows the activity on this program's waiting list during two recent 1-year periods and provides comparisons to all programs within this program's OPTN region (see http://optn.transplant.hrsa.gov/members/regions.asp for information on OPTN regions) and the nation as a whole. Tables B2 and B3 describe the candidates on the waiting list at this program, with comparisons to candidates waiting in the same donor service area (OPO/DSA) the OPTN region, and the nation as a whole.

Table B4 shows how many candidates were removed from the waiting list because they received a transplant. The program's transplant rate is calculated as the number of candidates who received a transplant divided by the person-years observed at the program (person-years is a combination of how many candidates were on the waiting list along with how long each candidate was followed since some candidates are not on the waiting list for the entire year). The transplant rate and comparisons to what would be expected at this program are presented in Figures B1 and B2. Figure B1 shows the transplant rate compared to what was expected at this program. The expected transplant rate is an estimate of what we would expect at this program if it were performing transplants at rates similar to other programs in the US with similar candidates on their waiting lists. The expected rate is only an estimate, and is made with a certain level of uncertainty. This uncertainty is shown in Figure B2. Figure B2 displays the ratio of the observed to the expected transplant rate. A ratio of 1 indicates that the observed transplant rate was equal to the expected transplant rate, while a ratio less than 1 indicates the observed rate was lower than expected rate and a ratio greater than 1 indicates the observed rate was higher than the expected rate. However, the level of uncertainty must be considered when interpreting these numbers. The 95% interval is also shown on Figure B2. This interval provides a range within which the true ratio of observed to expected transplant rates is likely to be. If this



REGISTRY OFCenter Code: TXHSTRANSPLANTTransplant Program (Organ): Lung
Release Date: January 7, 2025RECIPIENTSBased on Data Available: October 31, 2024

SRTR Program-Specific Report Feedback?: SRTR@SRTR.org 1.877.970.SRTR (7787) http://www.srtr.org

User Guide

confidence interval includes (crosses) 1.0, then we cannot say that this program's observed transplant rate is different from what would be expected. The observed deceased donor transplant rate at this program was 92.9 per 100 person-years. Transplant rates are also provided for adult and pediatric patients separately along with comparisons to adult and pediatric rates in the DSA, the OPTN region, and the nation. Please refer to the PSR Technical Methods documentation available at http://www.srtr.org for more detail regarding how expected rates are calculated.

The pre-transplant mortality rate (previously called the waiting list mortality rate) for candidates on the waiting list is presented in Table B5 and Figures B4-B6. These data are presented in the same way as the transplant rate data in the previous section. The intent of this table and figures is to describe risk of death once candidates are listed rather than while they are listed, but before they are transplanted. Therefore, time at risk and deaths after removal from the waiting list for reasons other than transplant, transfer to another transplant program, or recovery (no longer needing a transplant), and before any subsequent transplant, are included. As with transplant rates, mortality rates should be interpreted carefully taking into consideration the interval displayed in Figure B5. For a complete description of how observed and expected mortality rates are calculated, please refer to the technical documentation available at http://www.srtr.org.

Survival from listing is presented in Table B6 and Figures B7-B9. These data are presented in the same way as the pre-transplant mortality rate data in the previous section. The intent of this table and figures is to describe risk of death once candidates are listed rather than while they are listed, including after a transplant. As with transplant rates, mortality rates should be interpreted carefully taking into consideration the interval displayed in Figure B8. For a complete description of how observed and expected mortality rates are calculated, please refer to the technical documentation available at http://www.srtr.org.

Table B7 presents information on what happens to candidates on the waiting list by three different time points after listing: 6 months, 12 months, and 18 months. The table displays percentages of candidates who have died, been removed from the waiting list, been transplanted, or been transferred or lost-to-follow-up. Tables B8 and B9 provide more detail regarding how many candidates have received a deceased donor transplant by certain time points during the first 3 years after being put on the transplant waiting list. Each row of Tables B8 and B9 presents the percent of candidates who received a deceased donor transplant by each time point. Table B10 presents data on the time it took for different percentages of patients to be transplanted for candidates added to the list between 07/01/2018 and 12/31/2023. The time it took for 5% (the 5th percentile) of patients to receive a transplant at this program was 10.1 months. If "Not Observed" is displayed in the table, then too few candidates received transplants before 06/30/2024 to calculate a particular percentile of transplant times.

Table B11 contains a summary of the offer acceptance practices of the program. The offer acceptance ratio indicates whether the program is more or less likely to accept offers than the average program. If the offer acceptance ratio is greater than 1.0, then the program tends to accept more offers than average; if the offer acceptance ratio is less than 1.0, then the program tends to accept fewer offers than average. Figure B10 shows the distribution of program offer acceptance rates as well as the offer acceptance rate for this program. Figures B11 - B15 similarly show offer acceptance rates for subsets of offers.

The data reported here were prepared by the Scientific Registry of Transplant Recipients (SRTR) under contract with the Health Resources and Services Administration (HRSA). See COVID-19 Guide for pandemic-related follow-up limits.



REGISTRY OFCenter Code: TXHSTRANSPLANTTransplant Program (Organ): Lung
Release Date: January 7, 2025RECIPIENTSBased on Data Available: October 31, 2024

SRTR Program-Specific Report Feedback?: SRTR@SRTR.org 1.877.970.SRTR (7787) http://www.srtr.org

User Guide

The Transplant Information section begins with descriptions of transplant recipients in Tables C1 and C2. Data on recipients of deceased donor transplants are presented (Tables C1D and C2D); if applicable, data on recipients of living donor transplants are presented separately (Tables C1L and C2L). Comparisons to the region and the nation as a whole are provided. A description of the deceased donors used at this program is provided in Table C3D, along with characteristics of living donors in Table C3L, if applicable. Finally, information on the transplant procedure for deceased and living donor transplants is presented in Tables C4D and C4L, respectively.

Starting with Table C5, transplant outcomes are presented along with comparisons to what would be expected at this program and what happened in the nation as a whole. Tables C5-C14 (tables C5-C10 for Pancreas) present information on graft survival (survival of the transplanted organ), with data presented separately for adult and pediatric recipients. Patients are followed from the time of transplant until either failure of the transplanted organ or death, whichever comes first. Please refer to the technical methods for more information on these calculations (http://www.srtr.org).

While Tables C5-C14 present data on graft survival, Tables C15-C20 (tables C11-C20 for Pancreas) present information on patient survival. For these tables, patients are followed from the time of transplant until death, regardless of whether the transplant is functioning or the patient required another transplant to survive.

Tables C21 and C22 summarize the multiorgan transplant outcomes at this program. The summary statistics in these tables are descriptive and are not risk-adjusted for different donor and candidate characteristics.

Additional information regarding the technical methods and the risk adjustment models used to estimate expected event rates is available on the SRTR website at http://www.srtr.org. We welcome and encourage feedback on these reports. Please feel free to share feedback with the SRTR at the following e-mail: srtr@srtr.org.



REGISTRY OFCenter Code: TXHSTRANSPLANTTransplant Program (Organ): Lung
Release Date: January 7, 2025RECIPIENTSBased on Data Available: October 31, 2024

SRTR Program-Specific Report Feedback?: SRTR@SRTR.org 1.877.970.SRTR (7787) http://www.srtr.org

Table of Contents

Section	Page
COVID-19 Guide	i
User Guide	iii
A. Program Summary	
Program Summary	1
B. Waiting List Information	
Waiting list activity	2
Demographic characteristics of waiting list candidates	3
Medical characteristics of waiting list candidates	4
Deceased donor transplant rates	5
Pre-transplant mortality rates (formerly called Waiting list mortality rates)	6
Patient survival from listing	7
Waiting list candidate status after listing	8
Percent of candidates with deceased donor transplants: demographic characterist	ics 9
Percent of candidates with deceased donor transplants: medical characteristics	10
Time to transplant for waiting list candidates	11
Offer acceptance practices	12
C. Transplant Information	
Deceased donor transplant recipient demographic characteristics	14
Deceased donor transplant recipient medical characteristics	15
Deceased donor characteristics	16
Deceased donor transplant characteristics	17
Deceased donor graft survival	18
Deceased donor patient survival	28
Multi-organ transplant graft survival	34
Multi-organ transplant patient survival	34



SCIENTIFIC

RECIPIENTS

REGISTRY OFCenter Code: TXHTRANSPLANTTransplant ProgramRelease Date: Jan

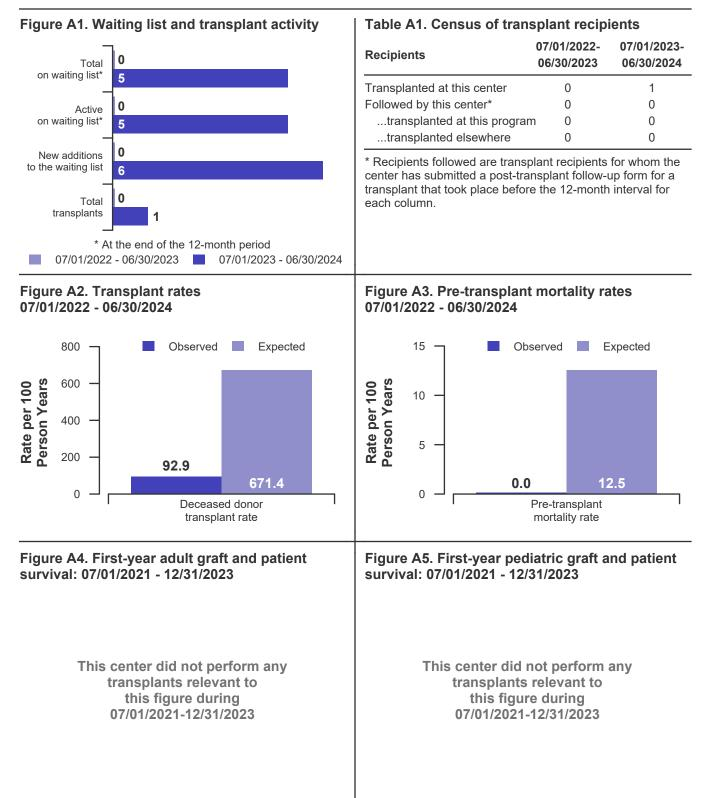
Methodist Specialty and Transplant Hospital Center Code: TXHS S Transplant Program (Organ): Lung F

Release Date: January 7, 2025

Based on Data Available: October 31, 2024

SRTR Program-Specific Report Feedback?: SRTR@SRTR.org 1.877.970.SRTR (7787) http://www.srtr.org

A. Program Summary





SRTR Program-Specific Report Feedback?: SRTR@SRTR.org 1.877.970.SRTR (7787) http://www.srtr.org

B. Waiting List Information

Table B1. Waiting list activity summary: 07/01/2022 - 06/30/2024

	Counts for this center		Activity for 07/01/2023 to 06/30/2024 as percent of registrants on waiting lis on 07/01/2023		
Waiting List Registrations	07/01/2022- 06/30/2023	07/01/2023- 06/30/2024	This Center (%)	OPTN Region (%)	U.S. (%)
On waiting list at start	0	0		100.0	100.0
Additions					
New listings at this center	0	6		282.6	342.0
Removals					
Transferred to another center	0	0		1.4	1.8
Received living donor transplant*	0	0		0.0	0.0
Received deceased donor transplant*	0	1		270.8	311.3
Died	0	0		11.1	9.5
Transplanted at another center	0	0		0.0	1.7
Deteriorated	0	0		6.2	9.0
Recovered	0	0		4.9	3.4
Other reasons	0	0		10.4	15.0
On waiting list at end of period	0	5		77.8	90.3

* These patients were removed from waiting list with removal code indicating transplant; this may not equal the number of transplants performed at this center during the specified period.



REGISTRY OF Center Co TRANSPLANT Release D

Center Code: TXHS Transplant Program (Organ): Lung Release Date: January 7, 2025 Based on Data Available: October 31, 2024 SRTR Program-Specific Report Feedback?: SRTR@SRTR.org 1.877.970.SRTR (7787) http://www.srtr.org

B. Waiting List Information

RECIPIENTS

Table B2. Demographic characteristics of waiting list candidates Candidates registered on the waiting list between 07/01/2023 and 06/30/2024

Demographic Characteristic		New Waiting List Registrations 07/01/2023 to 06/30/2024 (%)			All Waiting List Registrations on 06/30/2024 (%)		
	This Center (N=6)	OPTN Region (N=407)	U.S. (N=3,482)	This Center (N=5)	OPTN Region (N=112)	U.S. (N=919)	
All (%)	100.0	100.0	100.0	100.0	100.0	100.0	
Ethnicity/Race (%)*							
White	33.3	54.5	67.7	40.0	43.8	66.1	
African-American	0.0	15.0	10.6	0.0	23.2	14.7	
Hispanic/Latino	66.7	23.6	14.9	60.0	26.8	13.1	
Asian	0.0	2.2	3.3	0.0	3.6	3.6	
Other	0.0	1.0	1.2	0.0	0.9	0.9	
Unknown	0.0	3.7	2.4	0.0	1.8	1.7	
Age (%)							
<2 years	0.0	0.5	0.1	0.0	0.0	0.2	
2-11 years	0.0	1.2	0.4	0.0	0.0	1.2	
12-17 years	0.0	0.7	0.6	0.0	0.0	0.4	
18-34 years	0.0	4.7	4.4	0.0	7.1	6.2	
35-49 years	16.7	12.3	11.3	20.0	13.4	10.7	
50-64 years	50.0	42.0	43.5	60.0	40.2	40.9	
65-69 years	16.7	24.1	25.6	0.0	25.9	26.4	
70+ years	16.7	14.5	14.0	20.0	13.4	13.9	
Gender (%)							
Male	33.3	51.1	57.3	20.0	41.1	45.5	
Female	66.7	48.9	42.7	80.0	58.9	54.5	

* Race and ethnicity are reported together as a single data element, reflecting their data collection (either race or ethnicity is required, but not both). Patients formerly coded as white and Hispanic are coded as Hispanic. Race and ethnicity sum to 100%.



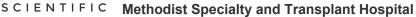
REGISTRY OFCenter Code: TXHSTRANSPLANTTransplant Program (Organ): Lung
Release Date: January 7, 2025RECIPIENTSBased on Data Available: October 31, 2024

SRTR Program-Specific Report Feedback?: SRTR@SRTR.org 1.877.970.SRTR (7787) http://www.srtr.org

B. Waiting List Information

Table B3. Medical characteristics of waiting list candidatesCandidates registered on the waiting list between 07/01/2023 and 06/30/2024

Medical Characteristic		New Waiting List Registrations 07/01/2023 to 06/30/2024 (%)			All Waiting List Registrations on 06/30/2024 (%)		
	This Center (N=6)	OPTN Region (N=407)	U.S. (N=3,482)	This Center (N=5)	OPTN Region (N=112)	U.S. (N=919)	
All (%)	100.0	100.0	100.0	100.0	100.0	100.0	
Blood Type (%)							
0	33.3	48.9	48.0	40.0	64.3	61.7	
A	50.0	37.3	37.1	40.0	25.0	26.8	
В	16.7	10.8	11.6	20.0	10.7	10.1	
AB	0.0	2.9	3.3	0.0	0.0	1.4	
Unknown	0.0	0.0	0.0	0.0	0.0	0.0	
Previous Transplant (%)							
Yes	0.0	5.7	4.3	0.0	5.4	5.3	
No	100.0	94.3	95.7	100.0	94.6	94.7	
Unknown	0.0	0.0	0.0	0.0	0.0	0.0	
Primary Disease (%)							
Idiopathic Pulmonary Arterial Hypertension	0.0	6.1	5.6	0.0	10.7	8.4	
Cystic Fibrosis	0.0	0.7	1.4	0.0	0.0	1.3	
Idiopathic Pulmonary Fibrosis	66.7	70.3	65.9	60.0	62.5	54.6	
Emphysema/COPD	16.7	16.5	19.4	20.0	18.8	25.7	
Other	16.7	6.4	7.7	20.0	8.0	10.0	
Missing	0.0	0.0	0.0	0.0	0.0	0.0	





REGISTRY 약 TRANSPLANT

Center Code: TXHS Transplant Program (Organ): Lung Release Date: January 7, 2025 Based on Data Available: October 31, 2024 SRTR Program-Specific Report Feedback?: SRTR@SRTR.org 1.877.970.SRTR (7787) http://www.srtr.org

B. Waiting List Information

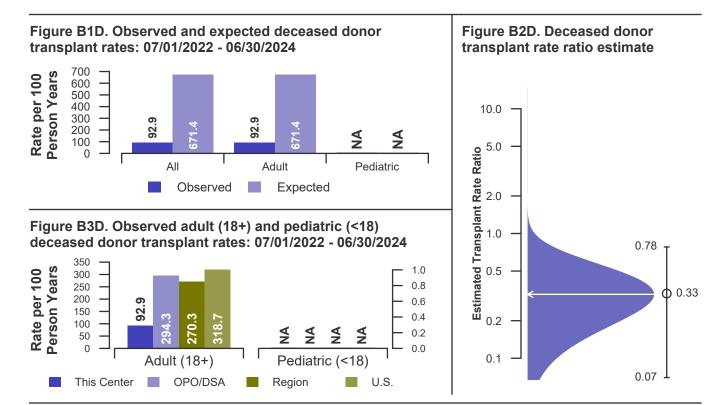
RECIPIENTS


Table B4D	Deceased dono	r transplant rates:	07/01/2022 -	06/30/2024
		transplant rates.		

Waiting List Registrations	This Center	OPO/DSA	Region	U.S.
All Candidates				
Count on waiting list at start*	0	12	124	1,047
Person Years**	1.1	22.8	249.6	1,965.0
Removals for Transplant	1	67	679	6,173
Adult (18+) Candidates				
Count on waiting list at start*	0	12	122	1,025
Person Years**	1.1	22.8	245.6	1,918.2
Removals for transpant	1	67	664	6,114
Pediatric (<18) Candidates				
Count on waiting list at start*				
Person Years**				
Removals for transplant				

* Counts in this table may be lower than similar counts in other waiting list tables, such as Table B1. A small percentage (~1%) of patients are found to have died or been transplanted before being removed from the waiting list, so these patients are excluded if the event occurs prior to the start of the study period. Inactive time on the waiting list is included in the calculations for this table.

** Person years are calculated as days (converted to fractional years). The number of days from July 1 or from the date of first wait listing until death, transplant, removal from the waiting list or June 30.





REGISTRY OF Cen TRANSPLANT Rele RECIPIENTS Base

Center Code: TXHS Transplant Program (Organ): Lung Release Date: January 7, 2025 Based on Data Available: October 31, 2024 SRTR Program-Specific Report Feedback?: SRTR@SRTR.org 1.877.970.SRTR (7787) http://www.srtr.org

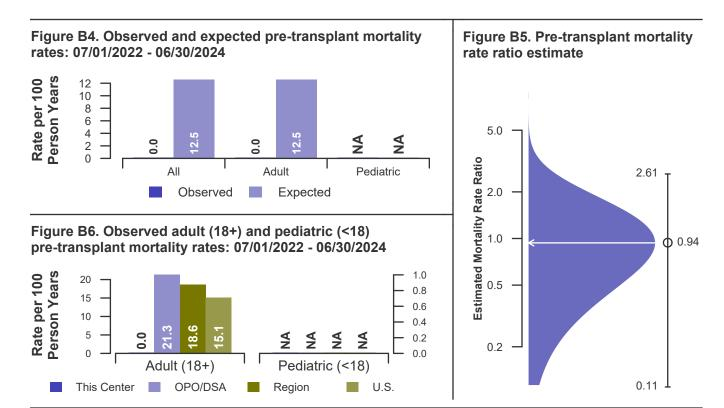
B. Waiting List Information

Table B5. Pre-transplant mortality rates: 07/01/2022 - 06/30/2024

Waiting List Registrations	This Center	OPO/DSA	Region	U.S.
All Candidates				
Count on waiting list at start*	0	12	124	1,047
Person Years**	1.1	28.2	279.8	2,212.3
Number of deaths	0	6	51	334
Adult (18+) Candidates				
Count on waiting list at start*	0	12	122	1,025
Person Years**	1.1	28.2	274.7	2,157.2
Number of deaths	0	6	51	325
Pediatric (<18) Candidates				
Count on waiting list at start*				
Person Years**				
Number of deaths				

* Counts in this table may be lower than similar counts in other waiting list tables, such as Table B1. A small percentage (~1%) of patients are found to have died or been transplanted before being removed from the waiting list, so these patients are excluded if the event occurs prior to the start of the study period. Inactive time on the waiting list is included in the calculations for this table.

** Person years are calculated as days (converted to fractional years). The number of days from July 1 or from the date of first wait listing until death, transplant, 60 days after recovery, transfer or June 30.





SRTR Program-Specific Report Feedback?: SRTR@SRTR.org 1.877.970.SRTR (7787) http://www.srtr.org

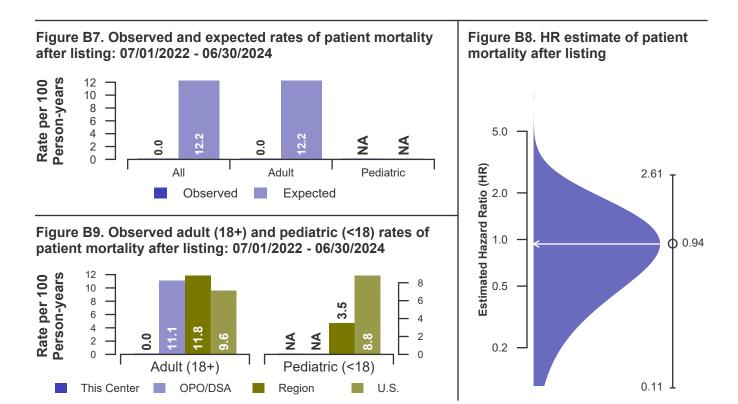
B. Waiting List Information

Table B6. Rates of patient mortality after listing: 07/01/2022 - 06/30/2024

Waiting List Registrations	This Center	OPO/DSA	Region	U.S.
All Patients				
Count at risk during the evaluation period	6	173	1,978	17,755
Person-years*	1.1	216.1	2,481.7	22,836.6
Number of Deaths	0	24	286	2,189
Adult (18+) Patients				
Count at risk during the evaluation period	6	173	1,912	17,501
Person-years*	1.1	216.1	2,395.0	22,505.9
Number of Deaths	0	24	283	2,160
Pediatric (<18) Patients				
Count at risk during the evaluation period	0	0	66	254
Person-years*	0.0	0.0	86.7	330.7
Number of Deaths	0	0	3	29

* Person-years are calculated as days (converted to fractional years). The number of days from 07/01/2022, or from the date of first wait listing until death, reaching 5 years after listing or June 30, 2024.

** Patient mortality after listing describes the relative survival experience of patients after listing. It depends on many factors, some of which are outside of the control of the transplant program. For example, availability of organs may not be the same in every part of the country.





REGISTRY OF TRANSPLANT RECIPIENTS

Center Code: TXHS Transplant Program (Organ): Lung Release Date: January 7, 2025 Based on Data Available: October 31, 2024 SRTR Program-Specific Report Feedback?: SRTR@SRTR.org 1.877.970.SRTR (7787) http://www.srtr.org

B. Waiting List Information

Table B7. Waiting list candidate status after listingCandidates registered on waiting list between 01/01/2022 and 12/31/2022

This center did not register any waiting list candidates relevant to this table during 01/01/2022-12/31/2022



REGISTRY OFCenter Code: TXHSTRANSPLANTTransplant Program (Organ): Lung
Release Date: January 7, 2025RECIPIENTSBased on Data Available: October 31, 2024

SRTR Program-Specific Report Feedback?: SRTR@SRTR.org 1.877.970.SRTR (7787) http://www.srtr.org

B. Waiting List Information

 Table B8. Percent of candidates with deceased donor transplants: demographic characteristics

 Candidates registered on the waiting list between 07/01/2018 and 06/30/2021

This center did not register any waiting list candidates relevant to this table during 07/01/2018-06/30/2021



REGISTRY OFCenter Code: TXHSTRANSPLANTTransplant Program (Organ): Lung
Release Date: January 7, 2025RECIPIENTSBased on Data Available: October 31, 2024

SRTR Program-Specific Report Feedback?: SRTR@SRTR.org 1.877.970.SRTR (7787) http://www.srtr.org

B. Waiting List Information

Table B9. Percent of candidates with deceased donor transplants: medical characteristicsCandidates registered on the waiting list between 07/01/2018 and 06/30/2021

This center did not register any waiting list candidates relevant to this table during 07/01/2018-06/30/2021



SRTR Program-Specific Report Feedback?: SRTR@SRTR.org 1.877.970.SRTR (7787) http://www.srtr.org

B. Waiting List Information

Table B10. Time to transplant for waiting list candidates*Candidates registered on the waiting list between 07/01/2018 and 12/31/2023

	Months to Transplant**				
Percentile	Center	OPO/DSA	Region	U.S.	
5th	10.1	0.2	0.2	0.1	
10th	10.1	0.3	0.2	0.2	
25th	10.1	0.7	0.6	0.5	
50th (median time to transplant)	10.1	2.4	1.9	1.6	
75th	10.1	7.6	7.7	7.1	

* If cells contain "Not Observed" fewer than that percentile of patients had received a transplant. For example, the 50th percentile of time to transplant is the time when 50% of candidates have received transplants. If waiting times are long, then the 50th percentile may not be observed during the follow-up period for this table. Also, if more than 50% of candidates are removed from the list due to death or other reasons before receiving transplants, then the 50th percentile of time to transplant will not be observed.

** Censored on 06/30/2024. Calculated as the months after listing, during which the corresponding percent of all patients initially listed had received a transplant.



REGISTRY OF TRANSPLANT RECIPIENTS Center Code: TXHS Transplant Program Release Date: Janua Based on Data Avai

Transplant Program (Organ): Lung Release Date: January 7, 2025 Based on Data Available: October 31, 2024 SRTR Program-Specific Report Feedback?: SRTR@SRTR.org 1.877.970.SRTR (7787) http://www.srtr.org

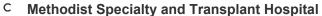
B. Waiting List Information

Table B11. Offer Acceptance Practices: 07/01/2023 - 06/30/2024

Offers Acceptance Characteristics	This Center	OPO/DSA	Region	U.S.
Overall				
Number of Offers	175	531	10,615	75,206
Number of Acceptances	1	35	384	3,105
Expected Acceptances	8.2	27.3	399.2	3,104.9
Offer Acceptance Ratio*	0.29	1.26	0.96	1.00
95% Credible Interval**	[0.06, 0.71]			
PHS increased infectious risk				
Number of Offers	40	128	2,136	14,401
Number of Acceptances	0	10	69	549
Expected Acceptances	1.8	5.8	69.5	549.3
Offer Acceptance Ratio*	0.53	1.54	0.99	1.00
95% Credible Interval**	[0.06, 1.49]			
Donor was current smoker				
Number of Offers	13	63	1,015	7,423
Number of Acceptances	0	1	21	237
Expected Acceptances	0.3	2.5	29.2	238.7
Offer Acceptance Ratio*	0.88	0.67	0.74	0.99
95% Credible Interval**	[0.11, 2.45]			
Donor age >= 55				
Number of Offers	19	62	1,091	11,468
Number of Acceptances	0	1	43	431
Expected Acceptances	0.7	3.1	37.2	426.5
Offer Acceptance Ratio*	0.75	0.59	1.15	1.01
95% Credible Interval**	[0.09, 2.09]			
Hard-to-Place Lungs (Over 50 Offers)				
Number of Offers	12	110	3,529	23,595
Number of Acceptances	0	6	78	453
Expected Acceptances	0.2	2.8	53.7	438.4
Offer Acceptance Ratio*	0.90	1.67	1.44	1.03
95% Credible Interval**	[0.11, 2.50]			
Donor more than 500 miles away				
Number of Offers	121	297	6,137	45,260
Number of Acceptances	1	15	207	1,506
Expected Acceptances	4.9	11.4	195.5	1,544.5
Offer Acceptance Ratio*	0.44	1.27	1.06	0.98
95% Credible Interval**	[0.09, 1.05]			

* The offer acceptance ratio estimates the relative offer acceptance practice of Methodist Specialty and Transplant Hospital compared to the national offer acceptance practice. A ratio above one indicates the program accepts more offers compared to national offer acceptance practices (e.g., an offer acceptance ratio of 1.25 indicates a center accepts 25% more offers than is expected based on national offer acceptance practices (e.g., an offer acceptance ratio below one indicates the program accepts fewer offers compared to national offer acceptance practices (e.g., an offer acceptance ratio of 0.75 indicates a center accepts 25% fewer offers than is expected based on national offer acceptance practices (e.g., an offer acceptance ratio of 0.75 indicates a center accepts 25% fewer offers than is expected based on national offer acceptance practices).

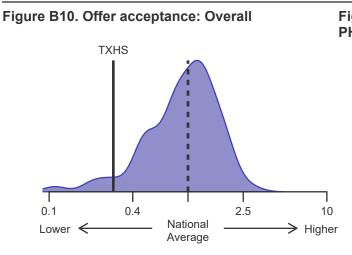
** As an example, the 95% Credible Interval for the overall offer acceptance ratio, [0.06, 0.71], indicates the location of TXHS's true offer acceptance ratio with 95% probability. The best estimate is 71% less likely to accept an offer compared to nationalacceptance behavior, but TXHS's performance could plausibly range from 94% reduced acceptance up to 29% reduced acceptance.

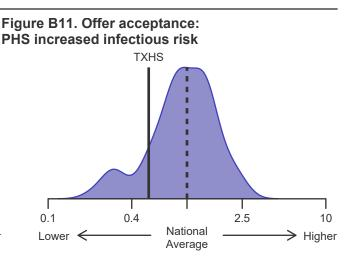


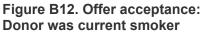
SCIENTIFIC Center Code: TXHS REGISTRY 약 Transplant Program (Organ): Lung TRANSPLANT Release Date: January 7, 2025 RECIPIENTS Based on Data Available: October 31, 2024

SRTR Program-Specific Report Feedback?: SRTR@SRTR.org 1.877.970.SRTR (7787) http://www.srtr.org

B. Waiting List Information







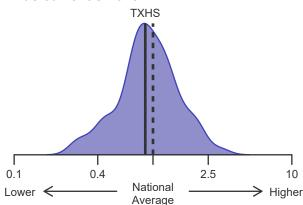


Figure B14. Offer acceptance: Offer number > 50 Figure B15. Offer acceptance:

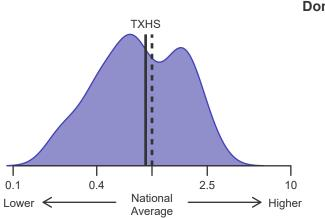
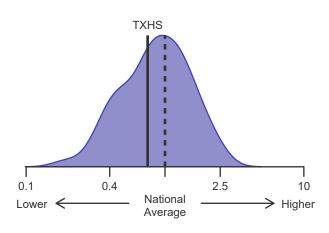
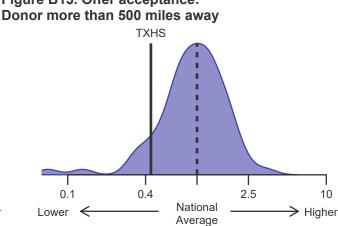


Figure B13. Offer acceptance: Donor age >= 55







SRTR Program-Specific Report Feedback?: SRTR@SRTR.org 1.877.970.SRTR (7787) http://www.srtr.org

C. Transplant Information

Table C1D. Deceased donor transplant recipient demographic characteristics Patients transplanted between 07/01/2023 and 06/30/2024

	Perce	ntage in each c	ategory
Characteristic	Center (N=1)	Region (N=390)	U.S. (N=3,169)
Ethnicity/Race (%)*			
White	0.0	59.7	68.2
African-American	0.0	12.8	10.4
Hispanic/Latino	100.0	22.1	15.1
Asian	0.0	1.5	3.1
Other	0.0	0.8	1.1
Unknown	0.0	3.1	2.0
Age (%)			
<2 years	0.0	0.3	0.0
2-11 years	0.0	1.0	0.3
12-17	0.0	0.8	0.5
18-34	0.0	4.1	3.8
35-49 years	0.0	12.8	11.4
50-64 years	0.0	41.5	44.0
65-69 years	100.0	23.8	25.7
70+ years	0.0	15.6	14.2
Gender (%)			
Male	100.0	51.0	57.6
Female	0.0	49.0	42.4

* Race and ethnicity are reported together as a single data element, reflecting their data collection (either race or ethnicity is required, but not both). Patients formerly coded as white and Hispanic are coded as Hispanic. Race and ethnicity sum to 100%.



SRTR Program-Specific Report Feedback?: SRTR@SRTR.org 1.877.970.SRTR (7787) http://www.srtr.org

C. Transplant Information

Table C2D. Deceased donor transplant recipient medical characteristicsPatients transplanted between 07/01/2023 and 06/30/2024

	Percentage in each category			
Characteristic	Center (N=1)	Region (N=390)	U.S. (N=3,169)	
Blood Type (%)	. ,	. ,		
0	0.0	47.4	47.6	
A	100.0	37.9	37.7	
В	0.0	10.8	11.2	
AB	0.0	3.8	3.4	
Previous Transplant (%)	0.0	0.0	0.1	
Yes	0.0	5.1	3.7	
No	100.0	94.9	96.3	
Body Mass Index (%)		0.10	00.0	
0-20	0.0	16.4	14.3	
21-25	100.0	34.1	32.6	
26-30	0.0	39.0	37.8	
31-35	0.0	9.7	13.6	
36-40	0.0	0.8	0.7	
41+	0.0	0.0	0.1	
Unknown	0.0	0.0	0.9	
Primary Disease (%)				
Idiopathic Pulmonary Arterial Hypertension	0.0	5.1	5.1	
Cystic Fibrosis	0.0	2.1	2.4	
Idiopathic Pulmonary Fibrosis	100.0	69.2	65.4	
Emphysema/COPD	0.0	17.2	20.2	
Other	0.0	6.2	6.9	
Missing	0.0	0.3	0.0	
Recipient Medical Condition at Transplant (%)				
Not Hospitalized	0.0	64.9	64.3	
Hospitalized	0.0	16.4	17.0	
ICU	100.0	18.7	18.1	
Unknown	0.0	0.0	0.6	



SRTR Program-Specific Report Feedback?: SRTR@SRTR.org 1.877.970.SRTR (7787) http://www.srtr.org

C. Transplant Information

Table C3D. Deceased donor characteristicsTransplants performed between 07/01/2023 and 06/30/2024

	Percentage in each category		
Donor Characteristic	Center (N=1)	Region (N=390)	U.S. (N=3,169)
Cause of Death (%)			
Deceased: Stroke	0.0	25.1	25.9
Deceased: MVA	0.0	12.1	12.2
Deceased: Other	100.0	62.8	61.8
Ethnicity/Race (%)*			
White	0.0	51.5	59.5
African-American	100.0	19.0	17.2
Hispanic/Latino	0.0	24.4	18.6
Asian	0.0	4.1	3.0
Other	0.0	1.0	1.1
Not Reported	0.0	0.0	0.5
Age (%)			
<2 years	0.0	0.3	0.1
2-11 years	0.0	1.3	0.5
12-17	0.0	3.6	5.5
18-34	100.0	40.0	38.2
35-49 years	0.0	35.4	33.8
50-64 years	0.0	16.9	19.8
65-69 years	0.0	1.5	1.5
70+ years	0.0	1.0	0.6
Gender (%)			
Male	100.0	59.2	60.6
Female	0.0	40.8	39.4
Blood Type (%)			
0	100.0	54.4	56.0
A	0.0	34.1	33.4
В	0.0	10.3	9.6
AB	0.0	1.3	1.1
Unknown	0.0	0.0	0.0

* Race and ethnicity are reported together as a single data element, reflecting their data collection (either race or ethnicity is required, but not both). Patients formerly coded as white and Hispanic are coded as Hispanic. Race and ethnicity sum to 100%.



REGISTRY OFCenter Code: TXHSTRANSPLANTTransplant Program (Organ): Lung
Release Date: January 7, 2025RECIPIENTSBased on Data Available: October 31, 2024

SRTR Program-Specific Report Feedback?: SRTR@SRTR.org 1.877.970.SRTR (7787) http://www.srtr.org

C. Transplant Information

Table C4D. Deceased donor transplant characteristicsTransplants performed between 07/01/2023 and 06/30/2024

	Percentage in each category		
Transplant Characteristic	Center (N=1)	Region (N=390)	U.S. (N=3,169)
Total Ischemic Time (Minutes): Local (%)			
Deceased: 0-90 min		1.3	0.5
Deceased: 91-180 min		9.3	6.8
Deceased: 181-270 min		24.0	24.2
Deceased: 271-360 min		22.7	27.8
Deceased: 361+ min		42.7	39.8
Not Reported		0.0	0.9
Total Ischemic Time (Minutes): Shared (%)			
Deceased: 0-90 min	0.0	1.9	1.7
Deceased: 91-180 min	0.0	0.3	1.0
Deceased: 181-270 min	0.0	6.0	3.9
Deceased: 271-360 min	0.0	19.4	20.3
Deceased: 361+ min	100.0	72.1	72.5
Not Reported	0.0	0.3	0.6
Procedure Type (%)			
Single organ	100.0	98.5	98.5
Multi organ	0.0	1.5	1.5
Donor Location (%)			
Local Donation Service Area (DSA)	0.0	19.2	18.0
Another Donation Service Area (DSA)	100.0	80.8	82.0
Median Time in Hospital After Transplant	76.0 Days	22.0 Days	20.0 Days



REGISTRY OFCenter Code: TXHSTRANSPLANTTransplant Program (Organ): Lung
Release Date: January 7, 2025RECIPIENTSBased on Data Available: October 31, 2024

SRTR Program-Specific Report Feedback?: SRTR@SRTR.org 1.877.970.SRTR (7787) http://www.srtr.org

C. Transplant Information

Table C5D. Adult (18+) 1-month survival with a functioning deceased donor graft Single organ transplants performed between 07/01/2021 and 12/31/2023 Deaths and retransplants are considered graft failures

> This center did not perform any transplants relevant to this table during 07/01/2021-12/31/2023

Figure C1D. Adult (18+) 1-month deceased donor graft failure HR estimate	Figure C2D. Adult (18+) 1-month deceased donor graft failure HR program comparison
This center did not perform any	This center did not perform any
transplants relevant to	transplants relevant to
this figure during	this figure during
07/01/2021-12/31/2023	07/01/2021-12/31/2023



REGISTRY OFCenter Code: TXHSTRANSPLANTTransplant Program (Organ): Lung
Release Date: January 7, 2025RECIPIENTSBased on Data Available: October 31, 2024

SRTR Program-Specific Report Feedback?: SRTR@SRTR.org 1.877.970.SRTR (7787) http://www.srtr.org

C. Transplant Information

Table C6D. Adult (18+) 90-Day survival with a functioning deceased donor graft Single organ transplants performed between 07/01/2021 and 12/31/2023 Deaths and retransplants are considered graft failures

> This center did not perform any transplants relevant to this table during 07/01/2021-12/31/2023

Figure C3D. Adult (18+) 90-Day deceased donor graft failure HR estimate	Figure C4D. Adult (18+) 90-Day deceased donor graft failure HR program comparison
This center did not perform any	This center did not perform any
transplants relevant to	transplants relevant to
this figure during	this figure during
07/01/2021-12/31/2023	07/01/2021-12/31/2023



REGISTRY OFCenter Code: TXHSTRANSPLANTTransplant Program (Organ): Lung
Release Date: January 7, 2025RECIPIENTSBased on Data Available: October 31, 2024

SRTR Program-Specific Report Feedback?: SRTR@SRTR.org 1.877.970.SRTR (7787) http://www.srtr.org

C. Transplant Information

Table C7D. Adult (18+) 1-year survival with a functioning deceased donor graftSingle organ transplants performed between 07/01/2021 and 12/31/2023Deaths and retransplants are considered graft failures

This center did not perform any transplants relevant to this table during 07/01/2021-12/31/2023

Figure C5D. Adult (18+) 1-year deceased donor graft failure HR estimate	Figure C6D. Adult (18+) 1-year deceased donor graft failure HR program comparison
This center did not perform any	This center did not perform any
transplants relevant to	transplants relevant to
this figure during	this figure during
07/01/2021-12/31/2023	07/01/2021-12/31/2023



REGISTRY OFCenter Code: TXHSTRANSPLANTTransplant Program (Organ): Lung
Release Date: January 7, 2025RECIPIENTSBased on Data Available: October 31, 2024

SRTR Program-Specific Report Feedback?: SRTR@SRTR.org 1.877.970.SRTR (7787) http://www.srtr.org

C. Transplant Information

Table C8D. Adult (18+) 1-year Conditional survival with a functioning deceased donor graft Single organ transplants performed between 07/01/2021 and 12/31/2023 Deaths and retransplants are considered graft failures

This center did not perform any transplants relevant to this table during 07/01/2021-12/31/2023

Figure C7D. Adult (18+) 1-year Conditional deceased donor graft failure HR estimate	Figure C8D. Adult (18+) 1-year Conditional deceased donor graft failure HR program comparison
This center did not perform any	This center did not perform any
transplants relevant to	transplants relevant to
this figure during	this figure during
07/01/2021-12/31/2023	07/01/2021-12/31/2023



REGISTRY OFCenter Code: TXHSTRANSPLANTTransplant Program (Organ): Lung
Release Date: January 7, 2025RECIPIENTSBased on Data Available: October 31, 2024

SRTR Program-Specific Report Feedback?: SRTR@SRTR.org 1.877.970.SRTR (7787) http://www.srtr.org

C. Transplant Information

Table C9D. Adult (18+) 3-year survival with a functioning deceased donor graftSingle organ transplants performed between 01/01/2019 and 03/12/2020, and 06/13/2020 and 06/30/2021Deaths and retransplants are considered graft failuresFollow-up ends on 3/12/2020 for recipients transplanted prior to 3/13/2020

This center did not perform any transplants relevant to this table during 01/01/2019-06/30/2021

Figure C9D. Adult (18+) 3-year deceased donor graft failure HR estimate	Figure C10D. Adult (18+) 3-year deceased donor graft failure HR program comparison
This center did not perform any	This center did not perform any
transplants relevant to	transplants relevant to
this figure during	this figure during
01/01/2019-06/30/2021	01/01/2019-06/30/2021



REGISTRY OFCenter Code: TXHSTRANSPLANTTransplant Program (Organ): Lung
Release Date: January 7, 2025RECIPIENTSBased on Data Available: October 31, 2024

SRTR Program-Specific Report Feedback?: SRTR@SRTR.org 1.877.970.SRTR (7787) http://www.srtr.org

C. Transplant Information

Table C10D. Pediatric (<18) 1-month survival with a functioning deceased donor graft Single organ transplants performed between 07/01/2021 and 12/31/2023 Deaths and retransplants are considered graft failures

> This center did not perform any transplants relevant to this table during 07/01/2021-12/31/2023

Figure C11D. Pediatric (<18) 1-month deceased donor graft failure HR estimate	Figure C12D. Pediatric (<18) 1-month deceased donor graft failure HR program comparison
This center did not perform any	This center did not perform any
transplants relevant to	transplants relevant to
this figure during	this figure during
07/01/2021-12/31/2023	07/01/2021-12/31/2023



REGISTRY OFCenter Code: TXHSTRANSPLANTTransplant Program (Organ): Lung
Release Date: January 7, 2025RECIPIENTSBased on Data Available: October 31, 2024

SRTR Program-Specific Report Feedback?: SRTR@SRTR.org 1.877.970.SRTR (7787) http://www.srtr.org

C. Transplant Information

Table C11D. Pediatric (<18) 90-Day survival with a functioning deceased donor graft</th>Single organ transplants performed between 07/01/2021 and 12/31/2023Deaths and retransplants are considered graft failures

This center did not perform any transplants relevant to this table during 07/01/2021-12/31/2023

Figure C13D. Pediatric (<18) 90-Day deceased donor graft failure HR estimate	Figure C14D. Pediatric (<18) 90-Day deceased donor graft failure HR program comparison
This center did not perform any	This center did not perform any
transplants relevant to	transplants relevant to
this figure during	this figure during
07/01/2021-12/31/2023	07/01/2021-12/31/2023



REGISTRY OFCenter Code: TXHSTRANSPLANTTransplant Program (Organ): Lung
Release Date: January 7, 2025RECIPIENTSBased on Data Available: October 31, 2024

SRTR Program-Specific Report Feedback?: SRTR@SRTR.org 1.877.970.SRTR (7787) http://www.srtr.org

C. Transplant Information

Table C12D. Pediatric (<18) 1-year survival with a functioning deceased donor graft</th>Single organ transplants performed between 07/01/2021 and 12/31/2023Deaths and retransplants are considered graft failures

This center did not perform any transplants relevant to this table during 07/01/2021-12/31/2023

Figure C15D. Pediatric (<18) 1-year deceased donor graft failure HR estimate	Figure C16D. Pediatric (<18) 1-year deceased donor graft failure HR program comparison
This center did not perform any	This center did not perform any
transplants relevant to	transplants relevant to
this figure during	this figure during
07/01/2021-12/31/2023	07/01/2021-12/31/2023



REGISTRY OFCenter Code: TXHSTRANSPLANTTransplant Program (Organ): Lung
Release Date: January 7, 2025RECIPIENTSBased on Data Available: October 31, 2024

SRTR Program-Specific Report Feedback?: SRTR@SRTR.org 1.877.970.SRTR (7787) http://www.srtr.org

C. Transplant Information

Table C13D. Pediatric (<18) 1-year Conditional survival with a functioning deceased donor graft Single organ transplants performed between 07/01/2021 and 12/31/2023 Deaths and retransplants are considered graft failures

> This center did not perform any transplants relevant to this table during 07/01/2021-12/31/2023

Figure C17D. Pediatric (<18) 1-year Conditional deceased donor graft failure HR estimate	Figure C18D. Pediatric (<18) 1-year Conditional deceased donor graft failure HR program comparison
This center did not perform any	This center did not perform any
transplants relevant to	transplants relevant to
this figure during	this figure during
07/01/2021-12/31/2023	07/01/2021-12/31/2023



REGISTRY OFCenter Code: TXHSTRANSPLANTTransplant Program (Organ): Lung
Release Date: January 7, 2025RECIPIENTSBased on Data Available: October 31, 2024

SRTR Program-Specific Report Feedback?: SRTR@SRTR.org 1.877.970.SRTR (7787) http://www.srtr.org

C. Transplant Information

Table C14D. Pediatric (<18) 3-year survival with a functioning deceased donor graft</th>Single organ transplants performed between 01/01/2019 and 03/12/2020, and 06/13/2020 and 06/30/2021Deaths and retransplants are considered graft failuresFollow-up ends on 3/12/2020 for recipients transplanted prior to 3/13/2020

This center did not perform any transplants relevant to this table during 01/01/2019-06/30/2021

Figure C19D. Pediatric (<18) 3-year deceased donor graft failure HR estimate	Figure C20D. Pediatric (<18) 3-year deceased donor graft failure HR program comparison
This center did not perform any	This center did not perform any
transplants relevant to	transplants relevant to
this figure during	this figure during
01/01/2019-06/30/2021	01/01/2019-06/30/2021



REGISTRY OFCenter Code: TXHSTRANSPLANTTransplant Program (Organ): Lung
Release Date: January 7, 2025RECIPIENTSBased on Data Available: October 31, 2024

SRTR Program-Specific Report Feedback?: SRTR@SRTR.org 1.877.970.SRTR (7787) http://www.srtr.org

C. Transplant Information

Table C15D. Adult (18+) 1-month patient survival (deceased donor graft recipients) Single organ transplants performed between 07/01/2021 and 12/31/2023 Retransplants excluded

> This center did not perform any transplants relevant to this table during 07/01/2021-12/31/2023

Figure C21D. Adult (18+) 1-month patient death HR estimate (deceased donor grafts)	Figure C22D. Adult (18+) 1-month patient death HR program comparison (deceased donor grafts)
This center did not perform any	This center did not perform any
transplants relevant to	transplants relevant to
this figure during	this figure during
07/01/2021-12/31/2023	07/01/2021-12/31/2023



REGISTRY OFCenter Code: TXHSTRANSPLANTTransplant Program (Organ): Lung
Release Date: January 7, 2025RECIPIENTSBased on Data Available: October 31, 2024

SRTR Program-Specific Report Feedback?: SRTR@SRTR.org 1.877.970.SRTR (7787) http://www.srtr.org

C. Transplant Information

Table C16D. Adult (18+) 1-year patient survival (deceased donor graft recipients) Single organ transplants performed between 07/01/2021 and 12/31/2023 Retransplants excluded

> This center did not perform any transplants relevant to this table during 07/01/2021-12/31/2023

Figure C23D. Adult (18+) 1-year patient death HR estimate (deceased donor grafts)	Figure C24D. Adult (18+) 1-year patient death HR program comparison (deceased donor grafts)
This center did not perform any	This center did not perform any
transplants relevant to	transplants relevant to
this figure during	this figure during
07/01/2021-12/31/2023	07/01/2021-12/31/2023



REGISTRY OF Center Code: TXHS TRANSPLANT

Transplant Program (Organ): Lung Release Date: January 7, 2025 RECIPIENTS Based on Data Available: October 31, 2024 SRTR Program-Specific Report Feedback?: SRTR@SRTR.org 1.877.970.SRTR (7787) http://www.srtr.org

C. Transplant Information

Table C17D. Adult (18+) 3-year patient survival (deceased donor graft recipients) Single organ transplants performed between 01/01/2019 and 03/12/2020, and 06/13/2020 and 06/30/2021 **Retransplants excluded**

Follow-up ends on 3/12/2020 for recipients transplanted prior to 3/13/2020

This center did not perform any transplants relevant to this table during 01/01/2019-06/30/2021

Figure C25D. Adult (18+) 3-year patient death HR estimate (deceased donor grafts)	Figure C26D. Adult (18+) 3-year patient death HR program comparison (deceased donor grafts)
This center did not perform any	This center did not perform any
transplants relevant to	transplants relevant to
this figure during	this figure during
01/01/2019-06/30/2021	01/01/2019-06/30/2021



REGISTRY OF TRANSPLANT RECIPIENTS Based on Da

Center Code: TXHS Transplant Program (Organ): Lung Release Date: January 7, 2025 Based on Data Available: October 31, 2024 SRTR Program-Specific Report Feedback?: SRTR@SRTR.org 1.877.970.SRTR (7787) http://www.srtr.org

C. Transplant Information

Table C18D. Pediatric (<18) 1-month patient survival (deceased donor graft recipients)</th>Single organ transplants performed between 07/01/2021 and 12/31/2023Retransplants excluded

This center did not perform any transplants relevant to this table during 07/01/2021-12/31/2023

Figure C27D. Pediatric (<18) 1-month patient death HR estimate (deceased donor grafts)	Figure C28D. Pediatric (<18) 1-month patient death HR program comparison (deceased donor grafts)
This center did not perform any	This center did not perform any
transplants relevant to	transplants relevant to
this figure during	this figure during
07/01/2021-12/31/2023	07/01/2021-12/31/2023



REGISTRY OFCenter Code: TXHSTRANSPLANTTransplant Program (Organ): Lung
Release Date: January 7, 2025RECIPIENTSBased on Data Available: October 31, 2024

SRTR Program-Specific Report Feedback?: SRTR@SRTR.org 1.877.970.SRTR (7787) http://www.srtr.org

C. Transplant Information

Table C19D. Pediatric (<18) 1-year patient survival (deceased donor graft recipients)</th>Single organ transplants performed between 07/01/2021 and 12/31/2023Retransplants excluded

This center did not perform any transplants relevant to this table during 07/01/2021-12/31/2023

Figure C29D. Pediatric (<18) 1-year patient death HR estimate (deceased donor grafts)	Figure C30D. Pediatric (<18) 1-year patient death HR program comparison (deceased donor grafts)
This center did not perform any	This center did not perform any
transplants relevant to	transplants relevant to
this figure during	this figure during
07/01/2021-12/31/2023	07/01/2021-12/31/2023



REGISTRY OF Center C TRANSPLANT Release

Center Code: TXHS Transplant Program (Organ): Lung Release Date: January 7, 2025 Based on Data Available: October 31, 2024 SRTR Program-Specific Report Feedback?: SRTR@SRTR.org 1.877.970.SRTR (7787) http://www.srtr.org

C. Transplant Information

RECIPIENTS

 Table C20D. Pediatric (<18) 3-year patient survival (deceased donor graft recipients)</td>

 Single organ transplants performed between 01/01/2019 and 03/12/2020, and 06/13/2020 and 06/30/2021

 Retransplants excluded

Follow-up ends on 3/12/2020 for recipients transplanted prior to 3/13/2020

This center did not perform any transplants relevant to this table during 01/01/2019-06/30/2021

Figure C31D. Pediatric (<18) 3-year patient death HR estimate (deceased donor grafts)	Figure C32D. Pediatric (<18) 3-year patient death HR program comparison (deceased donor grafts)
This center did not perform any	This center did not perform any
transplants relevant to	transplants relevant to
this figure during	this figure during
01/01/2019-06/30/2021	01/01/2019-06/30/2021



SRTR Program-Specific Report Feedback?: SRTR@SRTR.org 1.877.970.SRTR (7787) http://www.srtr.org

C. Transplant Information

Table C21. Multi-organ transplant graft survival: 07/01/2021 - 12/31/2023

Adult (18+) Transplants

No adult (18+) multi-organ transplants were performed

Pediatric (<18) Transplants

No pediatric (<18) multi-organ transplants were performed

Table C22. Multi-organ transplant patient survival: 07/01/2021 - 12/31/2023Adult (18+) Transplants

No adult (18+) multi-organ transplants were performed

Pediatric (<18) Transplants

No pediatric (<18) multi-organ transplants were performed